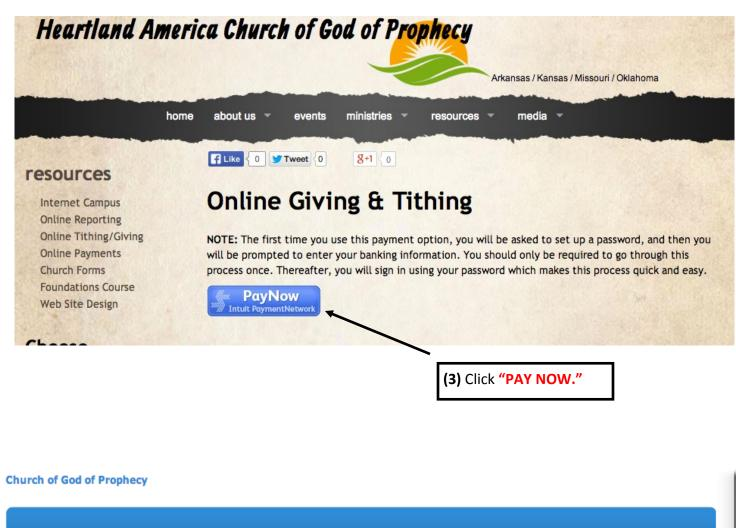
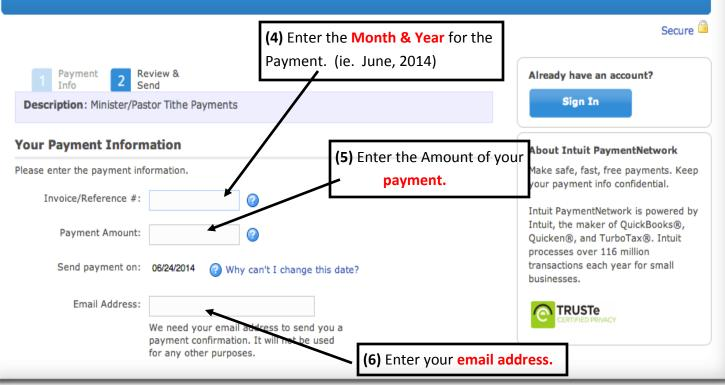
Payment Information Tutorial

Follow the steps to use the Heartland America Online Tithe/Giving Payment System.

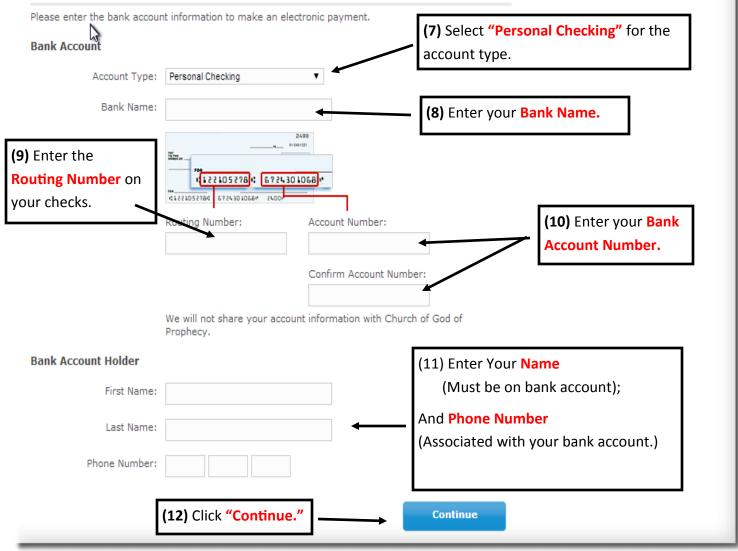
PASTOR / MINISTER TITHE PAYMENTS











			Se	cure 🗎
Review & Send Payment	Payment 2 Review & Send Your Bank Information change		About Intuit PaymentNetwork Make safe, fast, free payments. Keep your payment info confidential.	
Your Payment Information change				
Invoice/Reference #: June 2014 Amount: \$10.00 Payment Method: Bank Send Date: 06/25/2014 Email: iwpense@gmail.com	Bank Account Chase Bank Business Checking Acct: XXXXXXX51 Bouting: XXXXXXX48	Account Holder Wayne Pense Church of God of Prophecy 918-251-9667	Intuit PaymentNetwork is powered by Intuit, the maker of QuickBooks®, Quicken®, and TurboTax®. Intuit processes over 116 million transactions each year for small businesses.	
		(13)	/erify all information.	3
Include Personal Message				
We'll send Church of God of Prophecy a message a personal message.	to confirm that you've sen	t your payment. You can ad	d	
Personal Message (Optional):				
			(14) Optional—Send any extra information concerning your payment.	
By clicking the "Send Payment" button, you agree You authorize Intuit PaymentNetwork to withdraw 06/25/2014.	\$10.00 from your Chase	Bank account on	(15) Click "Send Payme	ent."

Church of God of Prophecy